

BUSINESS INSIGHTS



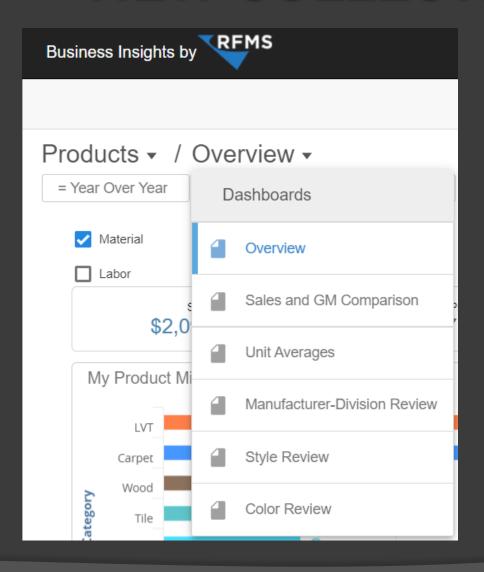


800.701.7367 | www.rfms.com

Bruce Bloomer
RFMS Trainer / Consultant
bbloomer@rfms.com
800-701-7367 x 3310

NEW COLLECTIONS & DASHBOARDS

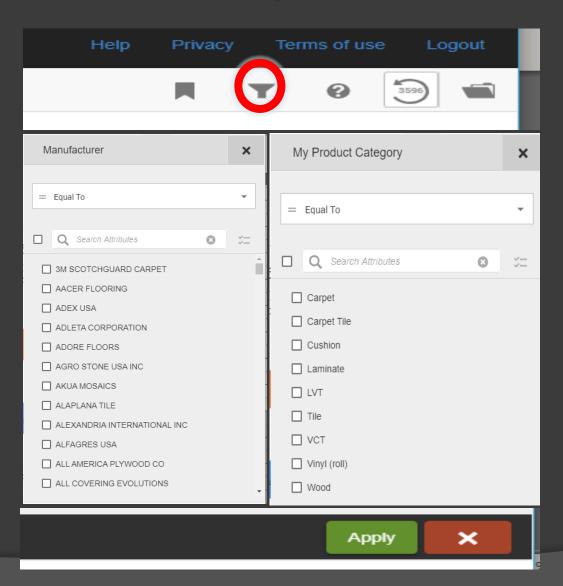


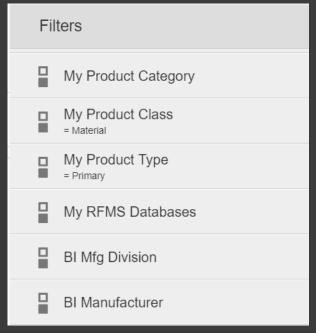


- The new PRODUCTS collection reveals data showing product performance details and averages
- PRODUCTS is only available with Premium subscription
- New Dashboards include:
 - Overview
 - Sales and GM Comparison
 - Unit Averages
 - Manufacturer-Division Review
 - Style Review
 - Color Review

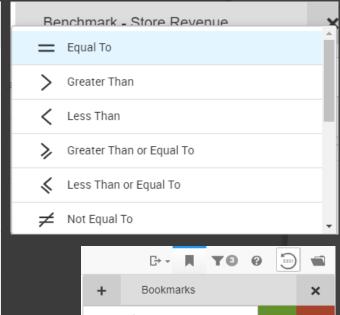
FILTERS, BENCHMARKS & BOOKMARKS

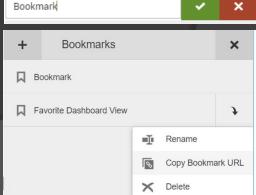






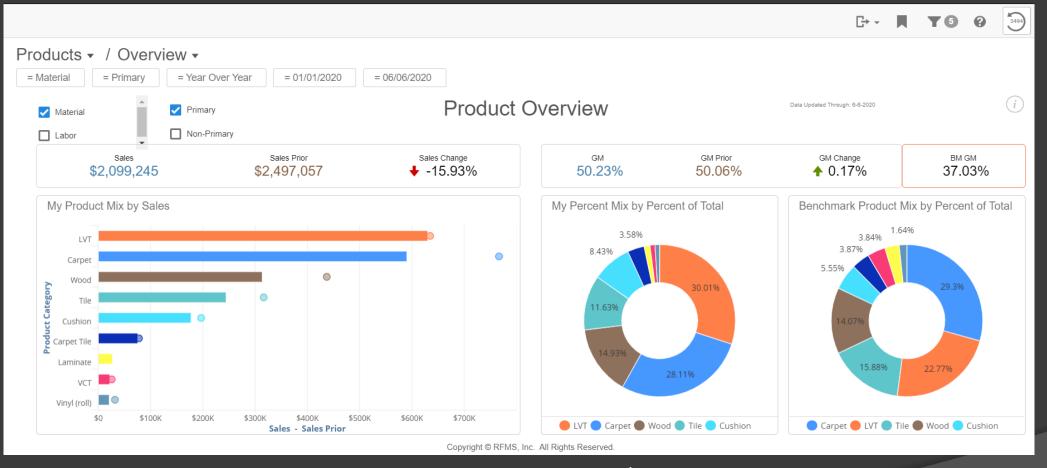
- New Filters added for Product
 Category, Manufacturer
 Division & Manufacturer
- Filters and Benchmarks can be set and applied on the fly.
- Filter preferences can be saved as Bookmarks.





PRODUCTS OVERVIEW

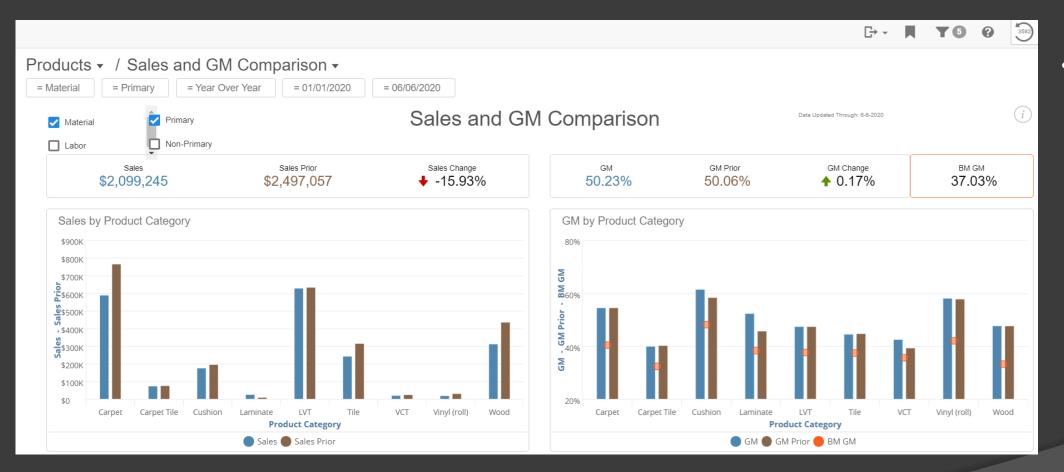




- The Products Overview Dashboard defaults to Current Year / Primary Materials
- Selector Options: Material/Labor & Primary/Non-Primary
- Product data is updated nightly from Delivered Orders
- Comparison shows current period vs prior period

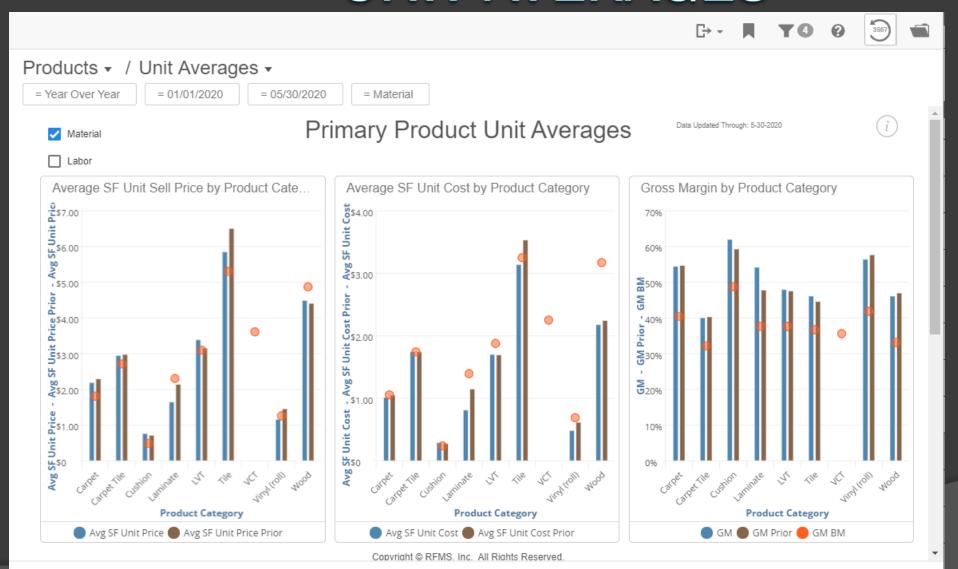
SALES & GM COMPARISON





Current /
 Prior period
 comparison
 of Sales,
 Gross
 Margin, and
 Benchmark
 GM by
 Product
 Category

UNIT AVERAGES

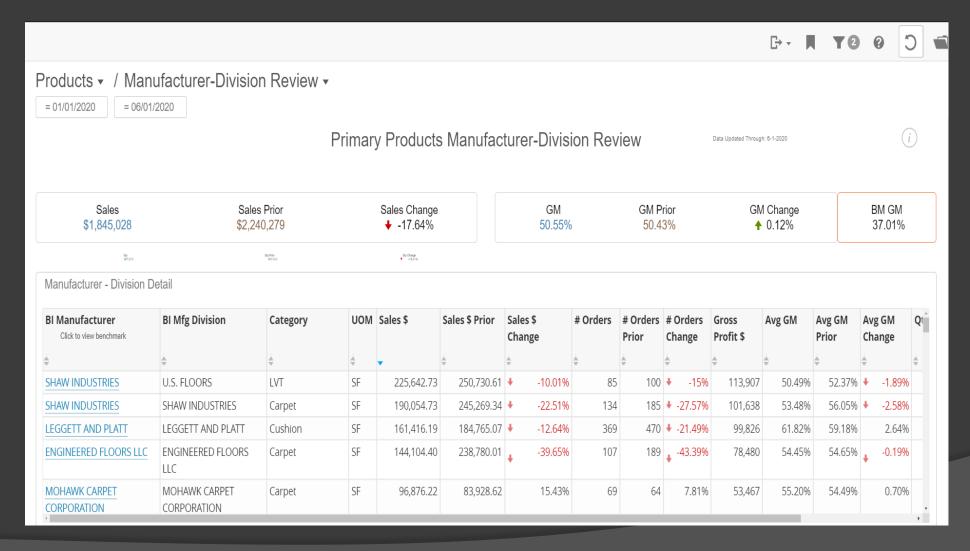




- Unit Average comparison for current/prior period shown for Unit Pricing, Unit Cost, and Gross Margin by Product Category, along with Benchmark comparisons.
- Sell Price & Gross
 Margin values
 could be skewed if
 not using line item
 pricing.

MANUFACTURER-DIVISION REVIEW

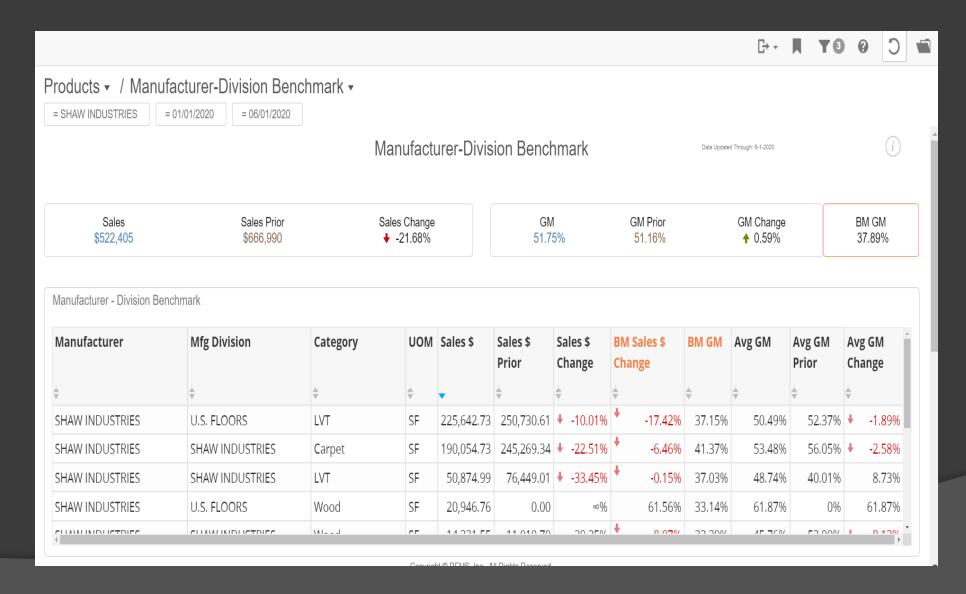




- Sales data per Manufacturer
- All columns can be sorted and filters can be applied to isolate results to specific Manufacturer-Division-Category-Style-Color combinations
- Click on the Manufacturer name for a filtered view including Benchmark data

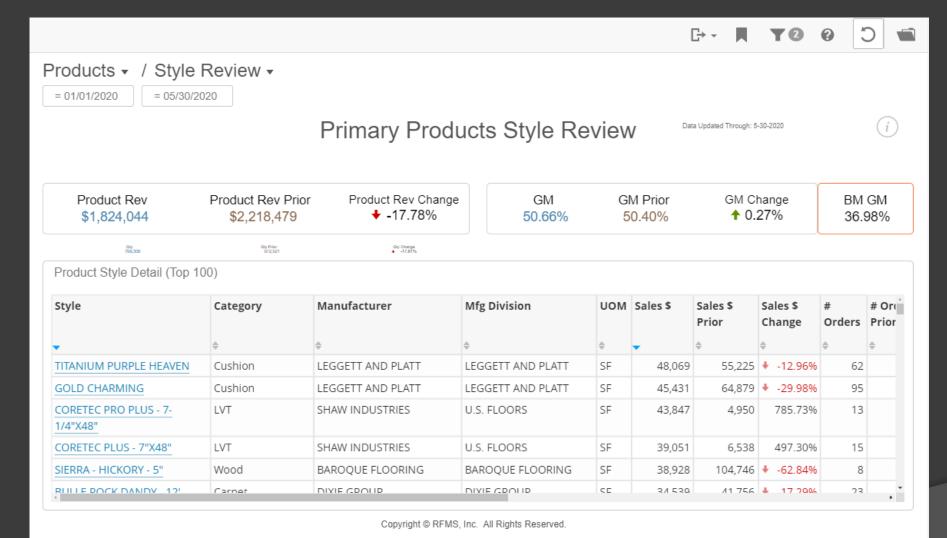
MANUFACTURER-DIVISION BENCHMARK





- Benchmark data comparison to company sales per Manufacturer / Division / Product Category
- All columns can be sorted and filters can be applied to isolate results to specific Manufacturer-Division-Category-Style-Color combinations

STYLE REVIEW

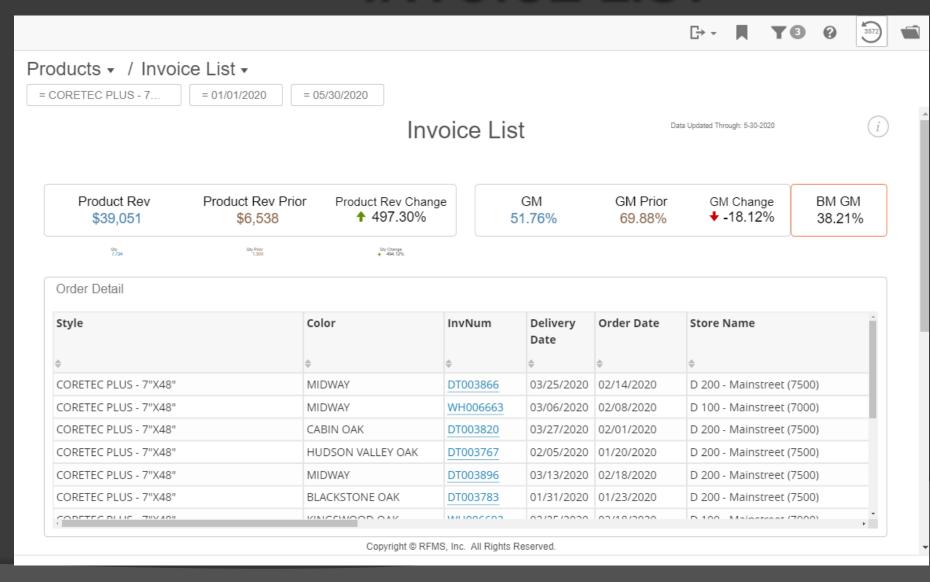




- Summarized sales data for the Top 100 Styles sold in the period selected.
- Columns in the table are sortable by clicking the arrows at top of each column.
- Click on a Style Name to drill down to the Invoice List.

INVOICE LIST





- Detail listing of all invoices relative to the style selected under Style Review.
- Columns in the table are sortable by clicking on the arrows at top of each column.
- Click on an Invoice
 Number to drill down
 to invoice-specific
 information.

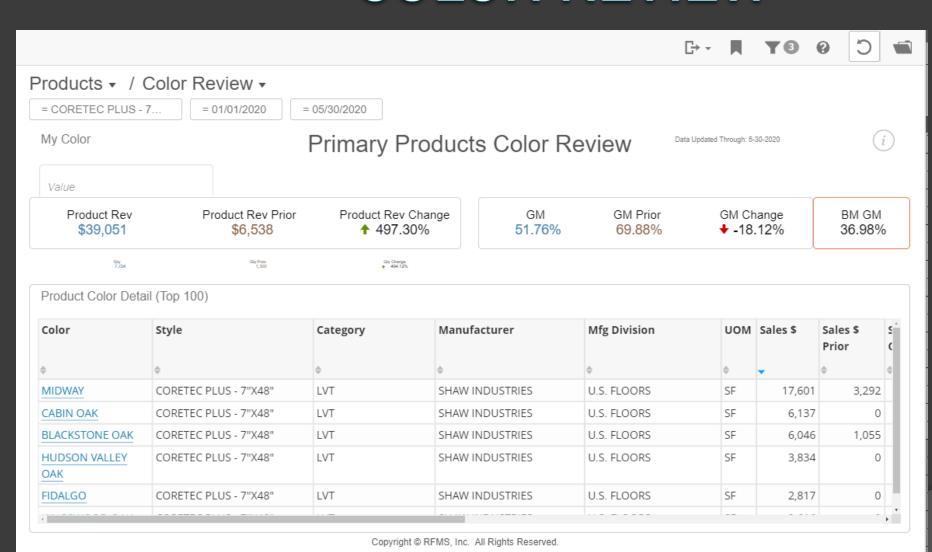
INVOICE DETAIL



Products ▼ = 01/01/2020	/ Invoice De = 06/06/2020	etail ▼ = DT003866									
			Products Invoice Detail					Data Updated		i	
DT003866			Sales \$11,889			Qty 4,642			Gross Margin 45.24%		
Invoice Detail											
InvNum	Product Class	Style	Color	Product Category	Order Date	Delivery Date	Store Name	Job Type	Agent Name	Sales \$	Gross Pro
÷ ₩	•			.	÷	÷	.			À.	÷
DT003866	Labor	ADV 5% CASH DISCOUNT-MATERIALS ONLY TSC	(is missing)	Other Labor	02/14/2020	03/25/2020	D 200 - Mainstreet (7500)	RETAIL	Agent 30	-359.19	-35
		APPLIANCES ALL REGULAR BHM	(is missing)	Furniture Move Labor	02/14/2020	03/25/2020	D 200 - Mainstreet (7500)	RETAIL	Agent 30	86.34	4
		APPLIANCES REFRIGERATOR W/ICEMAKER BHM	(is missing)	Furniture Move Labor	02/14/2020	03/25/2020	D 200 - Mainstreet (7500)	RETAIL	Agent 30	41.45	5
		FURNITURE MOVE 1 ROOM BHM	(is missing)	Furniture Move Labor	02/14/2020	03/25/2020	D 200 - Mainstreet (7500)	RETAIL	Agent 30	460.56	5 22
		FURNITURE MOVE ENTERTAINMENT CENTER ARMOIRE BHM	(is missing)	Furniture Move Labor	02/14/2020	03/25/2020	D 200 - Mainstreet (7500)	RETAIL	Agent 30	287.85	5 13
		LVT OR LVP INSTALL CLICK BHM	(is missing)	LVT Labor	02/14/2020	03/25/2020	D 200 - Mainstreet (7500)	RETAIL	Agent 30	2,736.67	7 1,43
		MISC INSTALL WOOD UNDERLAY- 1/4", 3/8", 1/2" BHM	(is missing)	Other Labor	02/14/2020	03/25/2020	D 200 - Mainstreet (7500)	RETAIL	Agent 30	441.60	18
		TAKEUP CARPET REG CARPET & PAD BHM	(is missing)	Tear Out Labor	02/14/2020	03/25/2020	D 200 - Mainstreet (7500)	RETAIL	Agent 30	85.05	5 3
		TAKFLIP CARPET TACKSTRIP RHM	(is missing)	Tear Out Labor	02/14/2020	03/25/2020	D 200 - Mainstreet (7500)	RFTAII	Agent 30	44 10)

• Invoice-specific information shows line-level detail.

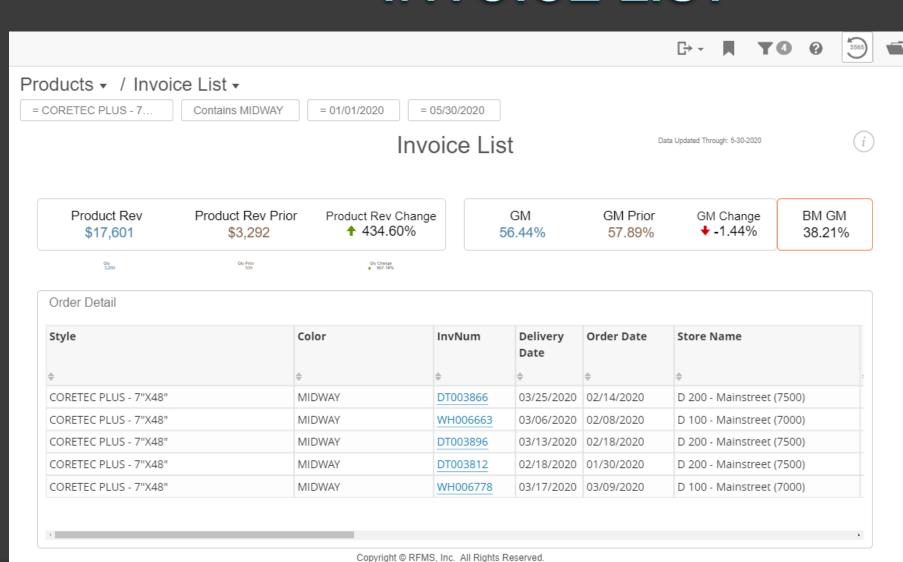
COLOR REVIEW





- Summarized sales data for the Top 100 Colors sold in the period selected.
- Columns in the table can be sorted by clicking the arrows at top of each column.
- Click on a Color
 Name to drill down
 to the Invoice List.

INVOICE LIST





- Detail listing of all invoices relative to the color selected under Color Review.
- Columns in the table are sortable by clicking on the arrows at top of each column.
- Click on an Invoice
 Number to drill down
 to invoice-specific
 information.

INVOICE DETAIL

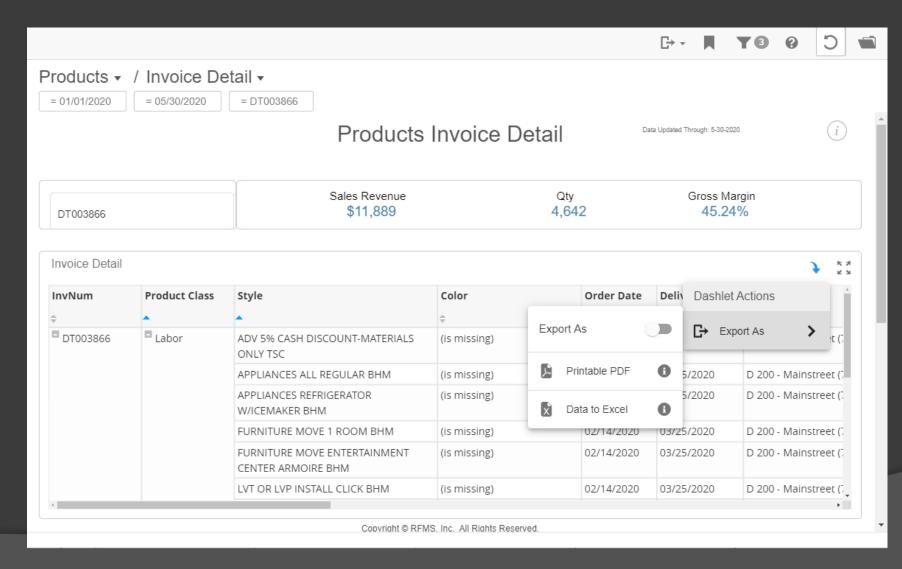


Products ▼ = 01/01/2020	/ Invoice De	etail ▼									
				Products	Invoice	e Detail		Data Updated	Through: 6-6-2020		(i)
DT003866			Sales \$11,889				Qty Gross Margin 4,642 45.24%				
Invoice Detail											
InvNum	Product Class	Style	Color	Product Category	Order Date	Delivery Date	Store Name	Job Type	Agent Name	Sales \$	Gross Pro
÷	_	^	÷	÷ v	÷	÷	÷	÷	÷	÷	÷
DT003866	Labor	ADV 5% CASH DISCOUNT-MATERIALS ONLY TSC	(is missing)	Other Labor	02/14/2020	03/25/2020	D 200 - Mainstreet (7500)	RETAIL	Agent 30	-359.19	-3!
		APPLIANCES ALL REGULAR BHM	(is missing)	Furniture Move Labor	02/14/2020	03/25/2020	D 200 - Mainstreet (7500)	RETAIL	Agent 30	86.34	
		APPLIANCES REFRIGERATOR W/ICEMAKER BHM	(is missing)	Furniture Move Labor	02/14/2020	03/25/2020	D 200 - Mainstreet (7500)	RETAIL	Agent 30	41.45	
		FURNITURE MOVE 1 ROOM BHM	(is missing)	Furniture Move Labor	02/14/2020	03/25/2020	D 200 - Mainstreet (7500)	RETAIL	Agent 30	460.56	2
		FURNITURE MOVE ENTERTAINMENT CENTER ARMOIRE BHM	(is missing)	Furniture Move Labor	02/14/2020	03/25/2020	D 200 - Mainstreet (7500)	RETAIL	Agent 30	287.85	13
		LVT OR LVP INSTALL CLICK BHM	(is missing)	LVT Labor	02/14/2020	03/25/2020	D 200 - Mainstreet (7500)	RETAIL	Agent 30	2,736.67	1,4
		MISC INSTALL WOOD UNDERLAY- 1/4", 3/8", 1/2" BHM	(is missing)	Other Labor	02/14/2020	03/25/2020	D 200 - Mainstreet (7500)	RETAIL	Agent 30	441.60	1
		TAKEUP CARPET REG CARPET & PAD BHM	(is missing)	Tear Out Labor	02/14/2020	03/25/2020	D 200 - Mainstreet (7500)	RETAIL	Agent 30	85.05	
		TAKELIP CARPET TACKSTRIP RHM	(is missing)	Tear Out Lahor	02/14/2020	03/25/2020	D 200 - Mainstreet (7500)	RFTAII	Agent 30	44 10	

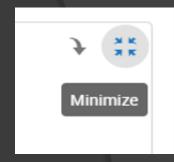
• Invoice-specific information shows line-level detail.

DASHLET ACTIONS



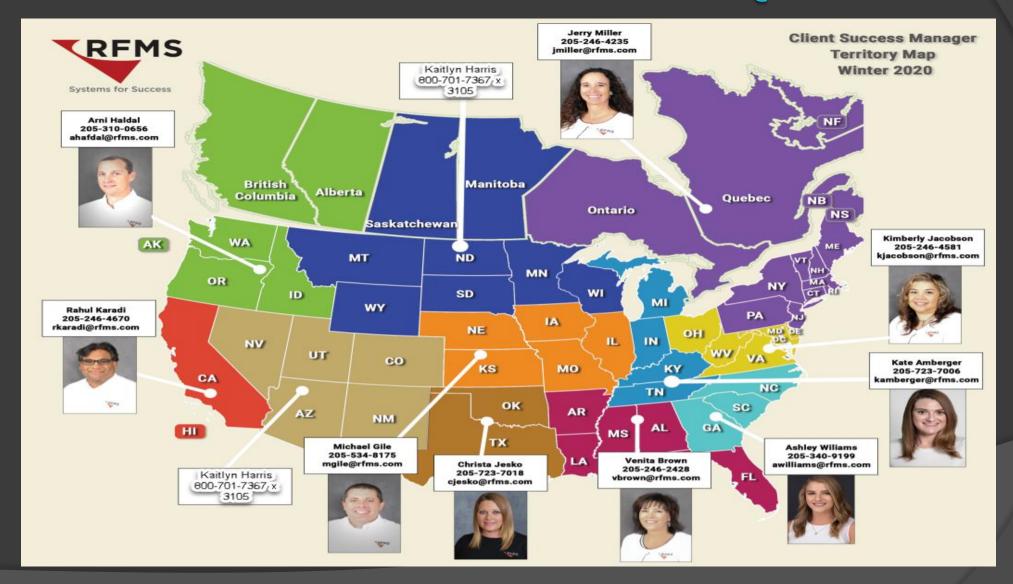






- Dashlet Action tools provide opportunities to export the data as a printable PDF as well as to Excel.
- Use the Maximize and Minimize tool to toggle in and out of Full Screen.

CONTACT CSM FOR PRICING REQUESTS





QUESTIONS &GENERAL DISCUSSION



